


Cree® XLamp® XT-E LEDs





PRODUCT DESCRIPTION

XLamp XT-E is Cree's highest performing silicon carbide-based LED technology, delivered in Cree's industry-standard XP/XT packaging. XT-E White sets the new standard for high performance and dramatically lowers system cost. XT-E Royal Blue is Cree's highest performing source of royal blue light for remote-phosphor applications.

Cree XLamp LEDs bring high performance and quality of light to a wide range of lighting applications, including remote-phosphor, color-changing, portable and personal, outdoor, indoordirectional, transportation, stage and studio, commercial and emergency-vehicle lighting.

FEATURES

- Available in white, 80-CRI min white, 70-min CRI white and royal blue
- Binned at 85 °C
- Cool white efficacy of up to 148 lm/W (@ 85 °C, 350 mA)
- Royal Blue wall plug efficiency of up to 53% (@ 85 °C, 350 mA)
- Wide viewing angle: 115-140°
- Thermal resistance: 5 °C/W
- Maximum drive current: 1.5 A
- Electrically neutral thermal path
- Vf binning supported for XT-E White and Royal Blue
- XT-E Royal Blue sorted into 2.5-nm-wavelength bins
- Unlimited floor life at ≤ 30 °C/85% RH
- Reflow solderable JEDEC J-STD-020C Compatible
- RoHS- and REACH-compliant

TABLE OF CONTENTS

| Product Characteristics 2 |
|--------------------------------------|
| Flux Characteristics |
| Relative Spectral Power |
| Distribution |
| Relative Flux vs. Junction |
| Temperature 5 |
| Electrical Characteristics6 |
| Relative Flux vs. Current6 |
| Relative Chromaticity vs. |
| Temperature and Current 8 |
| Typical Spatial Distribution |
| Thermal Design10 |
| Reflow-Soldering Characteristics .10 |
| Notes1 |
| Mechanical Dimensions12 |
| Tape and Reel13 |
| Packaging14 |



PRODUCT CHARACTERISTICS

| Characteristics | Unit | Minimum | Typical | Maximum |
|--|---------|---------|---------|---------|
| Thermal resistance, junction to solder point | °C/W | | 5 | |
| Viewing angle (FWHM) - white | degrees | | 115 | |
| Viewing angle (FWHM) - royal blue | degrees | | 140 | |
| Temperature coefficient of voltage | mV/°C | | -2.5 | |
| ESD classification (HBM per Mil-Std-883D) | | | Class 2 | |
| DC forward current | mA | | | 1500 |
| Reverse voltage | V | | | 5 |
| Forward voltage (@ 350 mA, 85 °C) | V | | 2.85 | 3.4 |
| LED junction temperature | °C | | | 150 |

FLUX CHARACTERISTICS - WHITE (T₁ = 85 °C)

The following table provides several base order codes for XLamp XT-E White LEDs. It is important to note that the base order codes listed here are a subset of the total available order codes for the product family. For more order codes, as well as a complete description of the order-code nomenclature, please consult the XLamp XT-E Binning and Labeling document.

| Color | CCT Range | | Base Order Codes Minimum Luminous Flux @ 350 mA (lm) | | Calculated Minimum Luminous Flux (lm)* | | Order Code |
|---------------------------------|-----------|---------------|--|-----------|---|---------|--------------------------|
| | Min. | Max. | Group | Flux (lm) | 700 mA | 1500 mA | |
| | | 8,300 K | R5 | 139 | 247 | 420 | XTEAWT-00-0000-000000H51 |
| Cool White | 5,000 K | | R4 | 130 | 231 | 393 | XTEAWT-00-0000-000000G51 |
| | | | R3 | 122 | 217 | 369 | XTEAWT-00-0000-000000F51 |
| | 4,000 K | | R5 | 139 | 247 | 420 | XTEAWT-00-0000-000000HE3 |
| Outdoor White | | 6,200 K | R4 | 130 | 231 | 393 | XTEAWT-00-0000-00000GE3 |
| | | | R3 | 122 | 217 | 369 | XTEAWT-00-0000-000000FE3 |
| | 3,700 K | 700 K 5,000 K | R3 | 122 | 217 | 369 | XTEAWT-00-0000-00000LFE4 |
| Neutral White | | | R2 | 114 | 203 | 354 | XTEAWT-00-0000-00000LEE4 |
| | | | Q5 | 107 | 190 | 324 | XTEAWT-00-0000-00000LDE4 |
| 70 CRI Minimum Neutral White | | 5,000 K | R3 | 122 | 217 | 369 | XTEAWT-00-0000-00000BFF5 |
| | 3,700 K | | R2 | 114 | 203 | 354 | XTEAWT-00-0000-00000BEF5 |
| | | | Q5 | 107 | 190 | 324 | XTEAWT-00-0000-00000BDF5 |

Notes:

- Cree maintains a tolerance of $\pm 7\%$ on flux and power measurements and ± 2 on CRI measurements. Typical CRI for Neutral White, 3700 K 5000K CCT is 75. Typical CRI for Warm White, 2600 K 3700 K CCT is 80.

- Calculated flux values are for reference only



| Color | CCT Range | | Base Order Codes Minimum Luminous Flux @ 350 mA (lm) | | Calculated Minimum Luminous Flux (lm)* | | Order Code | |
|------------------------------|-----------|--------------|--|-----------|---|---------|--------------------------|--|
| | Min. | Max. | Group | Flux (lm) | 700 mA | 1500 mA | | |
| | 2,600 K | | Q5 | 107 | 190 | 324 | XTEAWT-00-0000-00000HDE7 | |
| 80 CRI Minimum White | | 00 K 4,300 K | Q4 | 100 | 178 | 302 | XTEAWT-00-0000-00000HCE7 | |
| | | | Q3 | 93.9 | 167 | 284 | XTEAWT-00-0000-00000HBE7 | |
| | | 3,700 K | Q5 | 107 | 190 | 324 | XTEAWT-00-0000-00000LDE7 | |
| Warm White | 2,600 K | | Q4 | 100 | 178 | 302 | XTEAWT-00-0000-00000LCE7 | |
| | | | Q3 | 93.9 | 167 | 284 | XTEAWT-00-0000-00000LBE7 | |
| 70 CRI Minimum Warm White | 2,600 K | 3,700 K | R2 | 114 | 190 | 324 | XTEAWT-00-0000-00000BEE7 | |
| | | | Q5 | 107 | 178 | 302 | XTEAWT-00-0000-00000BDE7 | |
| | | | Q4 | 100 | 167 | 284 | XTEAWT-00-0000-00000BCE7 | |

Notes:

- Cree maintains a tolerance of $\pm 7\%$ on flux and power measurements and ± 2 on CRI measurements. Typical CRI for Neutral White, 3700 K 5000K CCT is 75.

 Typical CRI for Warm White, 2600 K 3700 K CCT is 80.

- Calculated flux values are for reference only

FLUX CHARACTERISTICS - ROYAL BLUE $(T_1 = 85 \text{ °C})$

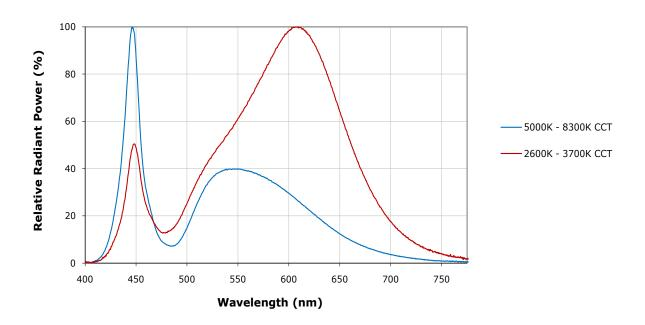
The following table provides order codes for XLamp XT-E Royal Blue LEDs. Additional information on the performance grouping and codes for XT-E Royal Blue LEDs can be found in the XT-E Binning and Labeling document.

| DWL | Do | Dominant Wavelength Range | | | Order Codes, Minimum Radiant Flux @ 350 mA, T,=85 °C | | | | | |
|-------|-----|------------------------------|-----|-------------|--|--------------------------|--------------------------|--------------------------|--|--|
| Kit | М | in. | M | lax. | | | | | | |
| Codes | | DWL (nm) | | DWL (nm) | 475 mW | 500 mW | 525 mW | 550 mW | | |
| 01 | D36 | 450 | D57 | 465 | XTEARY-00-0000-000000K01 | XTEARY-00-0000-000000L01 | XTEARY-00-0000-000000M01 | XTEARY-00-0000-000000N01 | | |
| 02 | D36 | 450 | D47 | 460 | XTEARY-00-0000-000000K02 | XTEARY-00-0000-000000L02 | XTEARY-00-0000-00000M02 | XTEARY-00-0000-000000N02 | | |
| 03 | D46 | 455 | D57 | 465 | XTEARY-00-0000-000000K03 | XTEARY-00-0000-000000L03 | XTEARY-00-0000-00000M03 | XTEARY-00-0000-000000N03 | | |
| 04 | D36 | 450 | D37 | 455 | XTEARY-00-0000-000000K04 | XTEARY-00-0000-000000L04 | XTEARY-00-0000-00000M04 | XTEARY-00-0000-000000N04 | | |
| 05 | D46 | 455 | D47 | 460 | XTEARY-00-0000-000000K05 | XTEARY-00-0000-000000L05 | XTEARY-00-0000-00000M05 | XTEARY-00-0000-000000N05 | | |
| 06 | D56 | 460 | D57 | 465 | XTEARY-00-0000-000000K06 | XTEARY-00-0000-000000L06 | XTEARY-00-0000-00000M06 | XTEARY-00-0000-000000N06 | | |
| 07 | D37 | 452.5 | D46 | 457.5 | XTEARY-00-0000-000000K07 | XTEARY-00-0000-000000L07 | XTEARY-00-0000-00000M07 | XTEARY-00-0000-000000N07 | | |
| 08 | D47 | 457.5 | D56 | 462.5 | XTEARY-00-0000-000000K08 | XTEARY-00-0000-000000L08 | XTEARY-00-0000-000000M08 | XTEARY-00-0000-000000N08 | | |
| 09 | D37 | 452.5 | D56 | 462.5 | XTEARY-00-0000-000000K09 | XTEARY-00-0000-000000L09 | XTEARY-00-0000-000000M09 | XTEARY-00-0000-000000N09 | | |

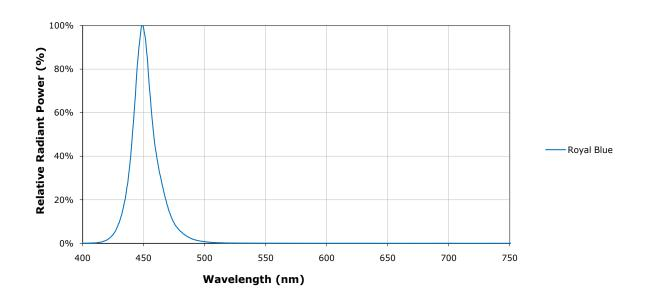
Note: Cree maintains a tolerance of $\pm 7\%$ on flux and power measurements



RELATIVE SPECTRAL POWER DISTRIBUTION - WHITE

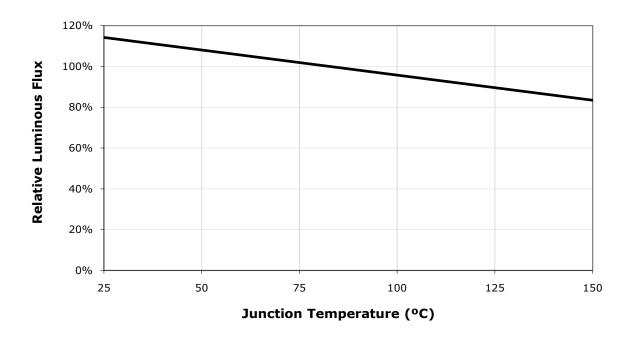


RELATIVE SPECTRAL POWER DISTRIBUTION - ROYAL BLUE

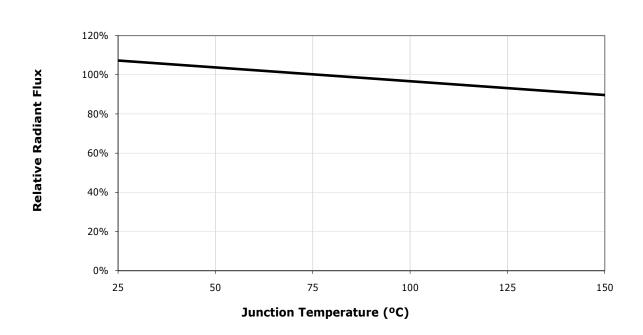




RELATIVE LUMINOUS FLUX VS. JUNCTION TEMPERATURE ($I_F = 350 \text{ MA}$) - WHITE

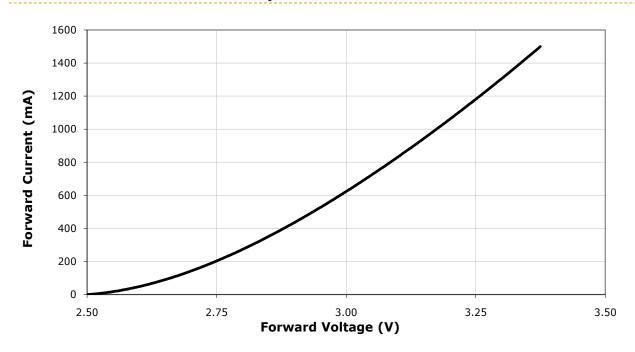


RELATIVE RADIANT FLUX VS. JUNCTION TEMPERATURE ($I_F = 350 \text{ MA}$) - ROYAL BLUE

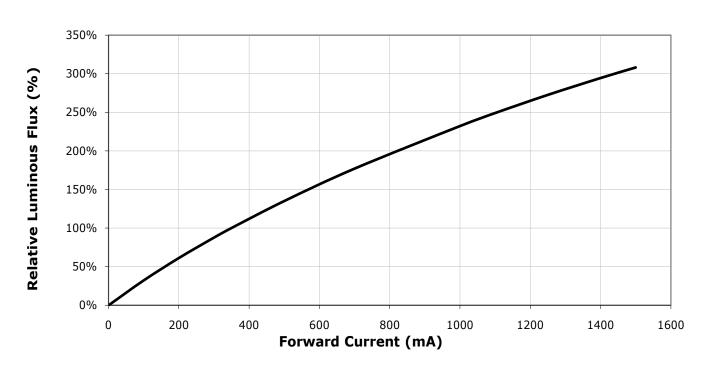




ELECTRICAL CHARACTERISTICS $(T_1 = 85 \text{ °C})$

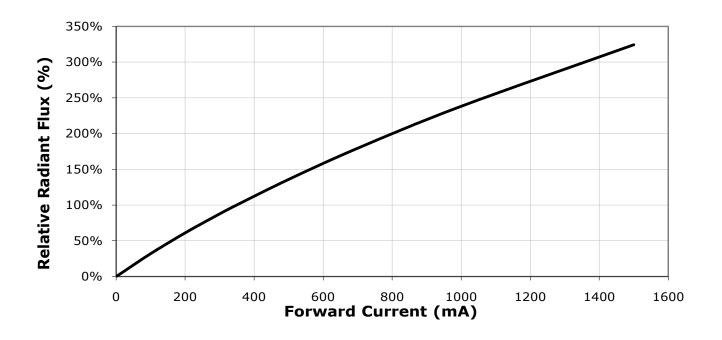


RELATIVE LUMINOUS FLUX VS. CURRENT ($T_1 = 85$ °C) - WHITE



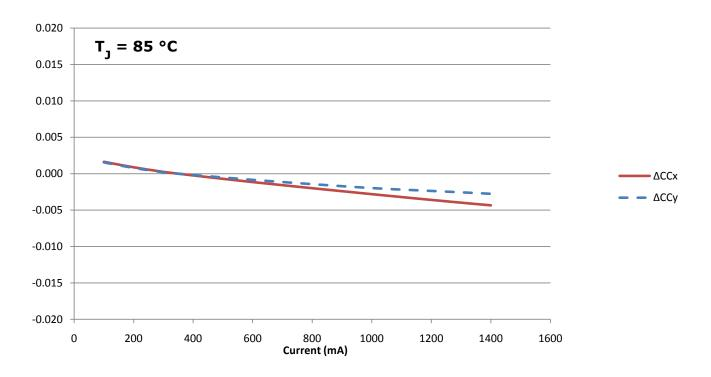


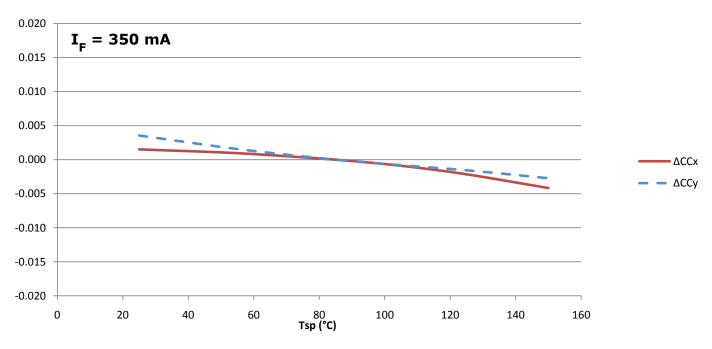
RELATIVE RADIANT FLUX VS. CURRENT (T_j = 85 °C) - ROYAL BLUE





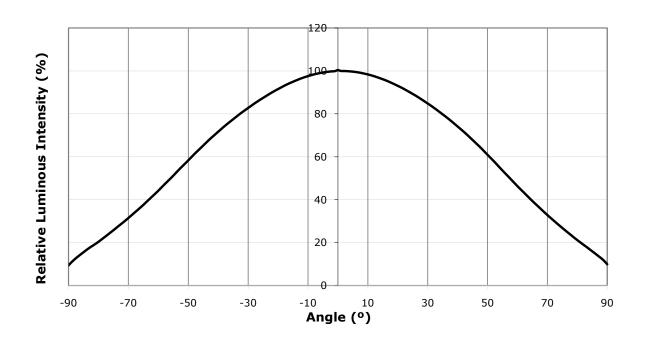
RELATIVE CHROMATICITY VS. CURRENT AND TEMPERATURE (WARM WHITE)







TYPICAL SPATIAL DISTRIBUTION - WHITE



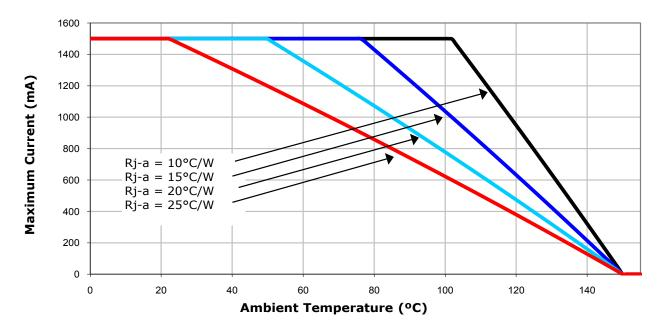
TYPICAL SPATIAL DISTRIBUTION - ROYAL BLUE





THERMAL DESIGN

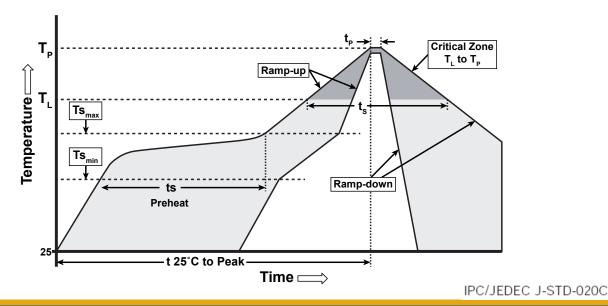
The maximum forward current is determined by the thermal resistance between the LED junction and ambient. It is crucial for the end product to be designed in a manner that minimizes the thermal resistance from the solder point to ambient in order to optimize lamp life and optical characteristics.



REFLOW SOLDERING CHARACTERISTICS

In testing, Cree has found XLamp XT-E LEDs to be compatible with JEDEC J-STD-020C, using the parameters listed below. As a general guideline, Cree recommends that users follow the recommended soldering profile provided by the manufacturer of solder paste used.

Note that this general guideline may not apply to all PCB designs and configurations of reflow soldering equipment.





| Profile Feature | Lead-Based Solder | Lead-Free Solder |
|---|-------------------|------------------|
| Average Ramp-Up Rate (Ts _{max} to Tp) | 3 °C/second max. | 3 °C/second max. |
| Preheat: Temperature Min (Ts _{min}) | 100 °C | 150 °C |
| Preheat: Temperature Max (Ts _{max}) | 150 °C | 200 °C |
| Preheat: Time (ts _{min} to ts _{max}) | 60-120 seconds | 60-180 seconds |
| Time Maintained Above: Temperature (T _L) | 183 °C | 217 °C |
| Time Maintained Above: Time (t _L) | 60-150 seconds | 60-150 seconds |
| Peak/Classification Temperature (Tp) | 215 ℃ | 260 °C |
| Time Within 5 °C of Actual Peak Temperature (tp) | 10-30 seconds | 20-40 seconds |
| Ramp-Down Rate | 6 °C/second max. | 6 °C/second max |
| Time 25 °C to Peak Temperature | 6 minutes max. | 8 minutes max. |

Note: All temperatures refer to the topside of the package, measured on the package body surface.

NOTES

Lumen Maintenance Projections

Please read the XLamp Long-Term Lumen Maintenance application note for more details on Cree's lumen maintenance testing and forecasting. Please read the XLamp Thermal Management application note for details on how thermal design, ambient temperature, and drive current affect the LED junction temperature.

Moisture Sensitivity

In testing, Cree has found XLamp XT-E LEDs to have unlimited floor life in conditions ≤30 °C/85% relative humidity (RH). Moisture testing included a 168-hour soak at 85 °C/85% RH followed by 3 reflow cycles, with visual and electrical inspections at each stage.

Cree recommends keeping XLamp LEDs in their sealed moisture-barrier packaging until immediately prior to use. Cree also recommends returning any unused LEDS to the resealable moisture-barrier bag and closing the bag immediately fter use.

RoHS Compliance

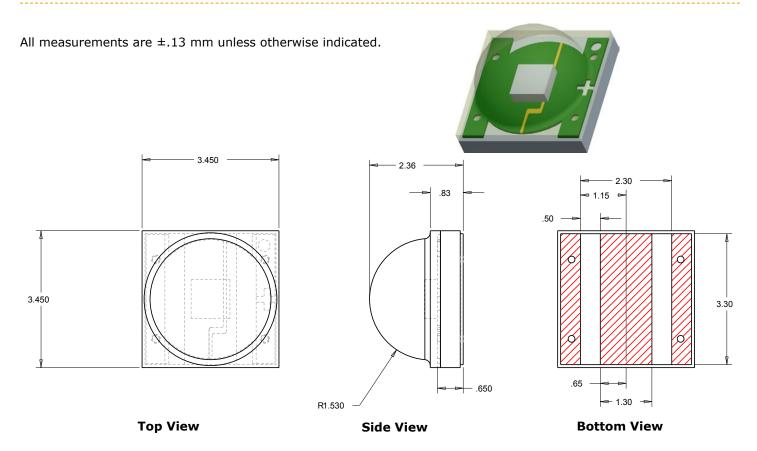
The levels of environmentally sensitive, persistent biologically toxic (PBT), persistent organic pollutants (POP), or otherwise restricted materials in this product are below the maximum concentration values (also referred to as the threshold limits) permitted for such substances, or are used in an exempted application, in accordance with EU Directive 2002/95/EC on the restriction of the use of certain hazardous substances in electrical and electronic equipment (RoHS), as amended through April 21, 2006.

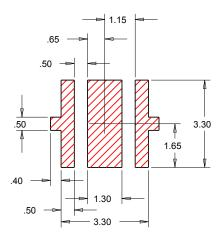
Vision Advisory Claim

WARNING: Do not look at exposed lamp in operation. Eye injury can result. See LED Eye Safety at www.cree.com/products/pdf/XLamp_EyeSafety.pdf.

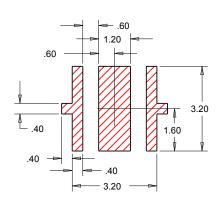


MECHANICAL DIMENSIONS







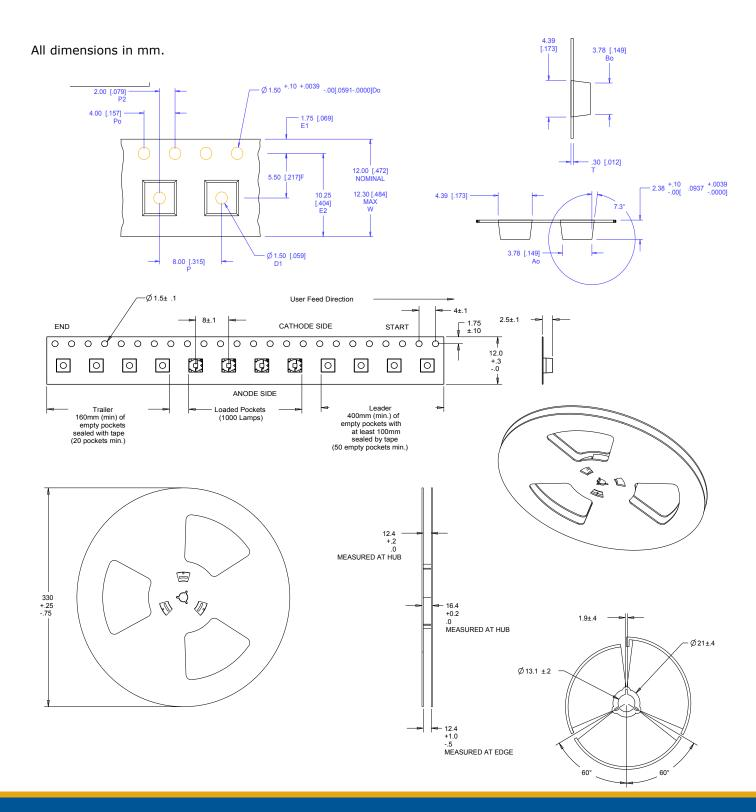


Recommended Stencil Pattern (Shaded Area Is Open)



TAPE AND REEL

All Cree carrier tapes conform to EIA-481D, Automated Component Handling Systems Standard.





PACKAGING

