



# TOS-F2101AMG-N-1-HF

# Single Digit SMD Display LED

Part Number	С	Chip	Face Color	Segment Color	
	Material	Source Color			
TOS-F2101AMG-N-1-HF	AlGaInP	Ultra-green	Gray	White	

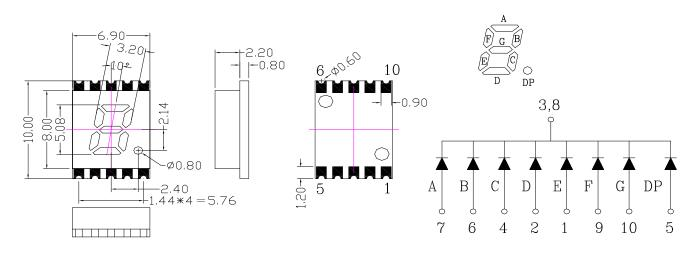
#### **Features**

- (0.20") 5.08mm digit height
- Common cathode
- I.C. compatible
- Low power consumption
- RoHS compliant
- Moisture sensitivity level:2a

### **Applications**

- Audio equipment
- Instrument panels
- Digital read out display

### Package Dimensions & Internal Circuit Diagram



#### Notes:

- 1. All dimensions are in millimeters, tolerance: ±0.25 ; Angle: ±0.1° unless otherwise noted.
- 2. Specifications are subject to change without notice.

#### Taiwan Oasis Technology Co., Ltd.

www.oasistek.com.tw





# Absolute Maximum Rating @ Ta=25°C

Parameter	Maximum Rating	Unit		
Peak Forward Current (1/10 Duty Cycle, 0.1ms Pulse Width)	80	mA		
Power Dissipation	75	mW		
Continuous Forward Current	20	mA		
Recommend Operating Current	12	mA		
Reverse Voltage	5	V		
Operating Temperature Range		-25°C to +85°C		
Storage Temperature Range	-30°C to +85°C			
Lead-Free Solder Temperature	250°C for 10 Sec			

# **Electrical / Optical Characteristic @ Ta=25°C**

Parameter	Symbol	Min.	Тур.	Max.	Unit	Test Condition	Grade
Dominant Wavelength	$\lambda_{d}$		572		nm	I <sub>F</sub> =20mA	
Spectral Line Half-Width	Δλ		15		nm	I <sub>F</sub> =20mA	
Forward Voltage	V <sub>F</sub>	1.8	2.0	2.3	V	I <sub>F</sub> =20mA	
Reverse Current	I <sub>R</sub>			100	μA	V <sub>R</sub> =5V	
Luminous Intensity Matching Rate	lv-m			2.0:1		I <sub>F</sub> =20mA	

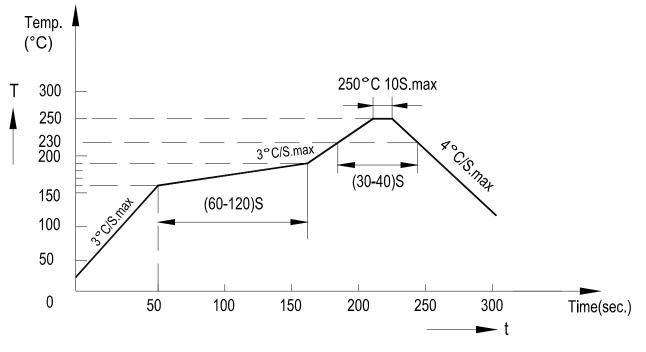
Taiwan Oasis Technology Co., Ltd.

www.oasistek.com.tw





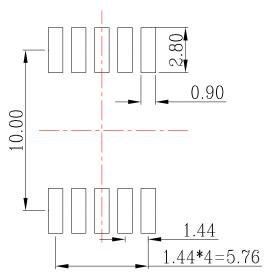
## **Soldering Profile**



Number of reflow process shall be 2 times or less

- 1. Manual soldering temperature : Max 320°C for 3 Sec.
- 2. Can be second manual soldering, but must be cooling before second manual soldering, In order to guarantee the soldered area is to be smoothly covered with soldering, can delay the soldering time, but not to exceed 20s every pad, because if that, the pad will be damaged.
- 3. The minimum distance of display seating plan to soldering bath is 1.6mm.

### **Recommended Soldering Pattern and Storage Condition**



#### Taiwan Oasis Technology Co., Ltd.

www.oasistek.com.tw