
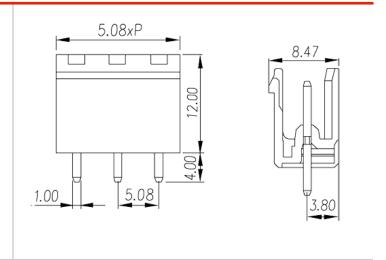


2EHDV-XXP

PCB Terminal Blocks > PCB Connector-Socket

Date:2018-12-25Version:V1





The web catalog is for reference only. Dinkle remains the right of product modification and engineering change of the design.

The final product is made according to engineering drawing.

Product Description

Pitch: 5.08 mm, 300V, 15A

General information

Short description	PCB connector Socket , Wave soldering
Category	PCB connector Socket
Pitch (mm)	5.08
Color	Green(default)
Type of locking	Without
Soldering method	Wave soldering
Length (mm)	5.08xP
Width (mm)	12.00
Height (mm)	8.47
Pin demensions (Thickness x Width)(mm)	1.0X1.0
PCB hole diameter (mm)	1.6~1.7
Number of positions	02~24
Level	Single level

Material information

Insulation material	PA66
---------------------	------

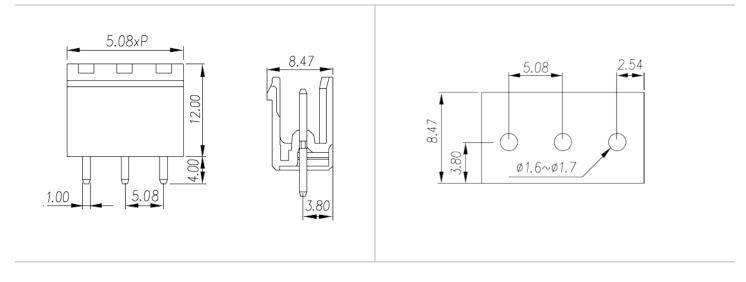


Insulation material group	I
Flame retardant rating , compliant with UL94	VO
Conductor material	Copper Alloy
Plating of conductor surface	Tinned
Connection data-IEC	
Rated current (A)	18
Rated voltage (II/2)(V)	600
Rated voltage (III/2) (V)	320
Rated voltage (III/3)(V)	250
Rated impulse voltage (II/2)(KV)	4
Rated impulse voltage (III/2)(KV)	4
Rated impulse voltage (III/3)(KV)	4
Connection data-UL	
Rated voltage (UL/CUL Group B)(V)	300
Rated current (UL/CUL Group B)(A)	15
Rated voltage (UL/CUL Group D)(V)	300
Rated current (UL/CUL Group D)(A)	10
rated carrent (02, co2 Group 2)(1)	10
Environment & Safety	
Finger protection (YES or NO)	YES
Operating temperature. max (°C)	120
Operating temperature. min (°C)	-40
JL Recognized	
Rated voltage (Group B)(V)	300
Rated current (Group B)(A)	15
Rated current (Group C)(A)	300
Wire Range (Group D)(AWG)	10
CUL Recognized	
CUL Recognized Rated voltage (Group B)(V)	300
	300 15



Wire Ranget (Group D)(AWG)	10
CSA	
Rated voltage (V)	300
Rated current (A)	15
VDE Approval	
Rated voltage (V)	600
Rated current (A)	18

Drawings



Approvals









